



DONAUFLEX 135 DONAUFLEX 145

RAPID RADIAL DRILLING MACHINES

www.donau-wzm.de



DONAU FLEXIBLE DRILLING



Since 1955 **DONAU** is manufacturing rapid radial drilling machines. Thousandfold proven machines from **DONAU** are presenting a fine quality and innovative solutions from the market leader in this sector.

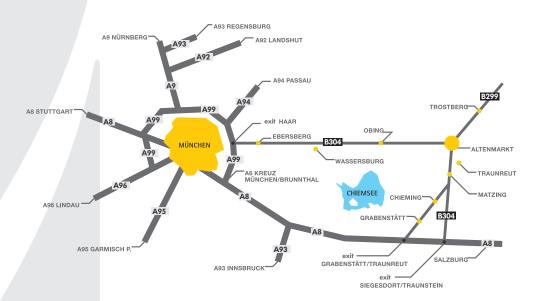
Machine tools from **DONAU** are offering a maximum of innovation. More than 14.000 Rapid Radial drilling machines are serving daily in many different branches of industry around the world.

Our machines have proven themselves in a wide range of applications in the automotive industry, in the machine building industry, the tool and the industry and in many other manufacturing industries and workshops. **DONAU** is developing and producing innovative CNCcontrolled and manually operated Rapid Radial drilling machines.

Since September 2008 Engineering and Development, Production and Assembly, as well as Marketing, Sales and Service are originating at the ALZMETALL Factories based in Altenmarkt/Alz.

We are driven to deliver Presicision, Performance and Quality in all our products. For this, **DONAU** is also using advanced know-how of their parent company **ALZMETALL**. ALZMETALL is a Company with international standing and woldwide activities. Fore more than 6 decades it is leading in Drilling technologies in Milling technologies and in Casting technologies.

Our in-house foundry is not only producing grey-cast iron and spheroidal castings for our own machine tools, but is also a quality supplier for other Machine Tool manufacturers in Germany and abroad.



DONAUFLEX RAPID RADIAL DRILLING MACHINES

Efficiency is not a matter of a sole machining solution, but the result of many intelligent solutions

DONAUFLEX are the proven series of rapid radial drilling machines for manual operation with multiple options up to digital position readouts in X, Y and Z-axis.

ADVANTAGES AND FEATURES

Up to 3 fixed working stations are delivering a maximun of flexibility for machining of large and small workpieces as well as very long workpieces.

Swivel tables are useful for drilling and tapping workpieces at angular positions.

Long travels and workpiece heights up to 1500mm are guaranteed.

Easy-sliding simultaneous movement in 3 axes, straight to the drilling or tapping position.

The self-centering drill head is positioning itself exactly into the center holes.

Concentric facing is made possible with a self-centering taper into the drill hole.

The self-centering position accuracy is allowing core hole drilling, facing and tapping in series work and is therefore avoiding frequent tool changes.

The **DONAUFLEX**-Range is designed to modern ergonomics for a non-fatigue machine operation.

The workin table heigt of 905 mm and the always optimal position to the spindle head, make it easy for the operator to stand upright and to have a best possible view on the machining process.

Low Axis friction force of approx. 35 N are easing substantially the sliding movements in radial and angular directions, in order to move the tool fast and precise in any working position.

MACHINE DATA





DONAUFLEX 135

DONAUFLEX 145

Drilling capacity (plain) E 335 (St 60)	max. Diam. 35 mm	max. Diam 45 mm
Drilling capacity (plain) EN-GJL 200 (GG 20)	max. Diam. 42 mm	max. Diam. 55 mm
Tapping capacity E 335 (St 60)	max. M 30	max. M 36
Tapping capacity EN-GJL 200 (GG 20)	max. M 36	max. M 45

WORKING RANGE

MACHINING CAPACITIES:

TYPE

Radial arm travel	max. 1050 mm	max. 1050 mm
Column height adjustment (W-axis)	max. 450 mm	max. 450 mm
Spindle travel (Z-axis)	max. 165 mm	max. 195 mm
Distance spindle nose	min. 50 mm	min. 40 mm
to table surface	max. 665 mm	max. 710 mm
[Distance spindle nose to	[min. 850 mm]	[min. 840 mm]
Floor plate surface]	[max. 1465 mm]	[max. 1510 mm]
Drilling radius	min. 490 mm	min. 540 mm
	max. 1540 mm	max. 1590 mm
Angular movement	max. 330° Degrees	max. 330° Degrees

WORKING TABLE

Clamping surface	1200x750 mm [1800x600 mm]	1200x750 mm [1800x600 mm]
T-slots accord. to DIN 650 in X, 18 H9	5x dist. 125 mm [4x dist. 125 mm]	5x dist. 125 mm [4x dist. 125 mm]
Machine table height	900 mm	900 mm
At the reverse side of the machine and at the		
left side of the machine base, each 2 T-slots	18 H12	18 H12
Operation / Control	by hand	by hand
	[Graph.display of drill pattern, position readout]	[Graph.display of drill pattern, position readout]
MAIN SPINDLE DRIVE		
AC-Motor	frequency-controlled	frequency-controlled
Driving capacity (100 % intermitted duty)	max. 4 kW	max. 5,5 kW
Torque (100 % intermitted duty)	max. 160 Nm	max. 250 kW
Spindle speed range, stepless variator	20 - 3200 min ⁻¹	15 - 2800 min -1
Morse taper	MT 4	MT 4 [SA 40 DIN 69871]
Tool change	by hand	by hand

ADVANCE FEED DRIVE

AC-Servo drive				
Advance feed speed (Z-Axis)	0,02 - 0,7 mm/rev	0,02 - 0,7 mm/rev		
Advance feed force (Z-axis)	max 7 500 N	max 12 000 N		
LENGHT MEASURING SYSTEM	without [indirect]	without [indirect]		

LENGHT MEASURING SYSTEM IN X-, Y-, Z- AND W-AXIS

OUTER MACHINE DIMENSIONS

Height, min.	appr. 2650 mm	appr. 2650 mm
Height, max.	appr. 2765 mm	appr. 3000 mm
Width, min.	appr. 1200 mm	appr. 1200 mm
Width, max.	appr. 1800 mm	appr. 1800 mm
Depth, min.	appr. 1922 mm	appr. 1974 mm
Depth, max.	appr. 2810 mm	appr. 2890 mm
MACHINE WEIGHT	appr. 2140 kg	appr. 2600 kg

MACHINE WEIGHT

[Options]

OPTIONS



Floor Plate (Pos. 2.10) with swivable cube (Pos. 2.80) at the reverse side, with swivable table (Pos. 2.40) aside



Floor Plate (Pos. 2.10) at the reverse side of the machine, with swivable table (Pos. 2.40) aside



Intermediate plate (Pos.2.50) with T-Slot plate (Pos. 2.20) at the reverse side, with swivable table (Pos. 2.40) aside



T-Slot plate (Pos. 2.20) with workpiece



Angular table (Pos. 2.30) at the reverse side of the machine, with swivable table (Pos. 2.40) aside



Splash and chip guard (Pos. 11.30), vertically movable, 2-piece unit. Either side can be moved down



Coolant device, Type A (Pos. 10.20)



Drawer in the working table (Pos. 2.120)

DONAUFLEX 135 DONAUFLEX 145

OPTIONS:

Coolant device Floor Plate T-Slot plate Angular table Swivable table Intermediate table Clamping cube Machine table, enlarged Electronic 3-D Touch Probe 3-Axes Position Display with Techno-Control Tool clamping Taper SA 40 ⁽¹⁾ Special machine lacquering Service-Solutions

¹⁾Only for **DONAUFLEX 145**

3-AXSES-POSITION DISPLAY WITH TECHNOLOGY-COMPUTER

FUNCTIONS - MODERN DATA COMMUNICATION

The display alternatively can be switched between machine coordinates (radius, angle) and workpiece coordinates

Entering of drilling coordinates (X, Y, Z) with graphical support (circle, frame, etc.). Remaining distance readout by machine coordination

The display alternatively can be switched between remaining distance and the absolute position

Zero setting of X, Y or Z in any position simly by pushing a button

Entering of a Zero offset, without changing the Axis orientation

Touch-Probe interface

Calculated alignment on the basis of existing holes

Setting the X-, Y-, or Z-readout value to Zero by probing edges

Zero setting of the X, Y, or Z-readout value with determination of a circle center point

Circle hole pattern calculator

Saving in memory up to 50 Drill pattern programs (max. 1000 lines) by Teach-In

Print out of Programs and actual positions

Serial Interface V 24/RS 232 C

AUTOMATIC CLAMPING WITHIN A POSITION WINDOW FOR RAPID AND PRECISE MANUAL POSITIONING [OPTION]



Multi-functional, ergonomic and sophisticated

A perfectly configured neat position display with Encoder measurement in th X-, Y- and Z-Axis in the radial arm and the spindle head is available in the **DONAUFLEX** range [option]

A clear, splash water protected and well readable graphical display together with operating keyboard of the drill head

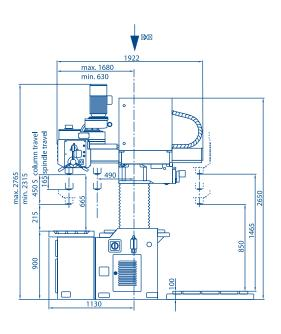




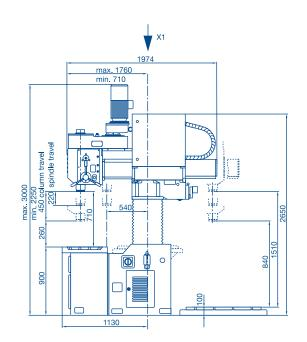


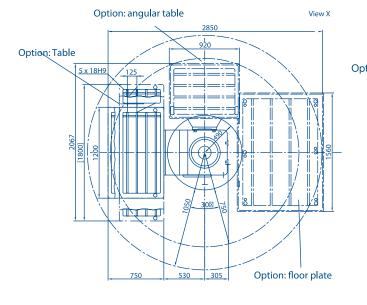
WORKING SPACE DIMENSIONS

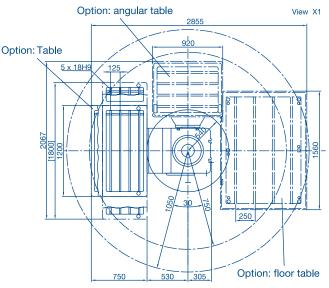
DONAUFLEX 135



DONAUFLEX 145









WORKING RANGES

Multiple - practice-oriented - versatile. For instance Table unit 1800 x 600 mm and Radial arm travel of 1050 mm for machining the following workpieces:

- Cylindrical workpieces with a max. Drilling radius of 1050 mm
- Workpieces with Drilling dimensions up to 1800 x 770 mm
- Workpieces with Drilling dimensions up to 2216 x 600 mm

www.donau-wzm.de





DONAUALPHA







DONAU WERKZEUGMASCHINEN GMBH

Harald-Friedrich-Str. 2-8 D-83352 Altenmarkt/Alz. Germany

Postfach/ P.O. Box 1169 D-83352 Altenmarkt/Alz. Germany

Tel./Phone: +49 (0) 8621/88-0 Fax: +49 (0) 8621/88-413

E-Mail: info@donau-wzm.de Internet: www.donau-wzm.de

STAND: 08/2009